Advanced Placement (AP) Tests 2004-2006

AP Percent Passing – by Gender

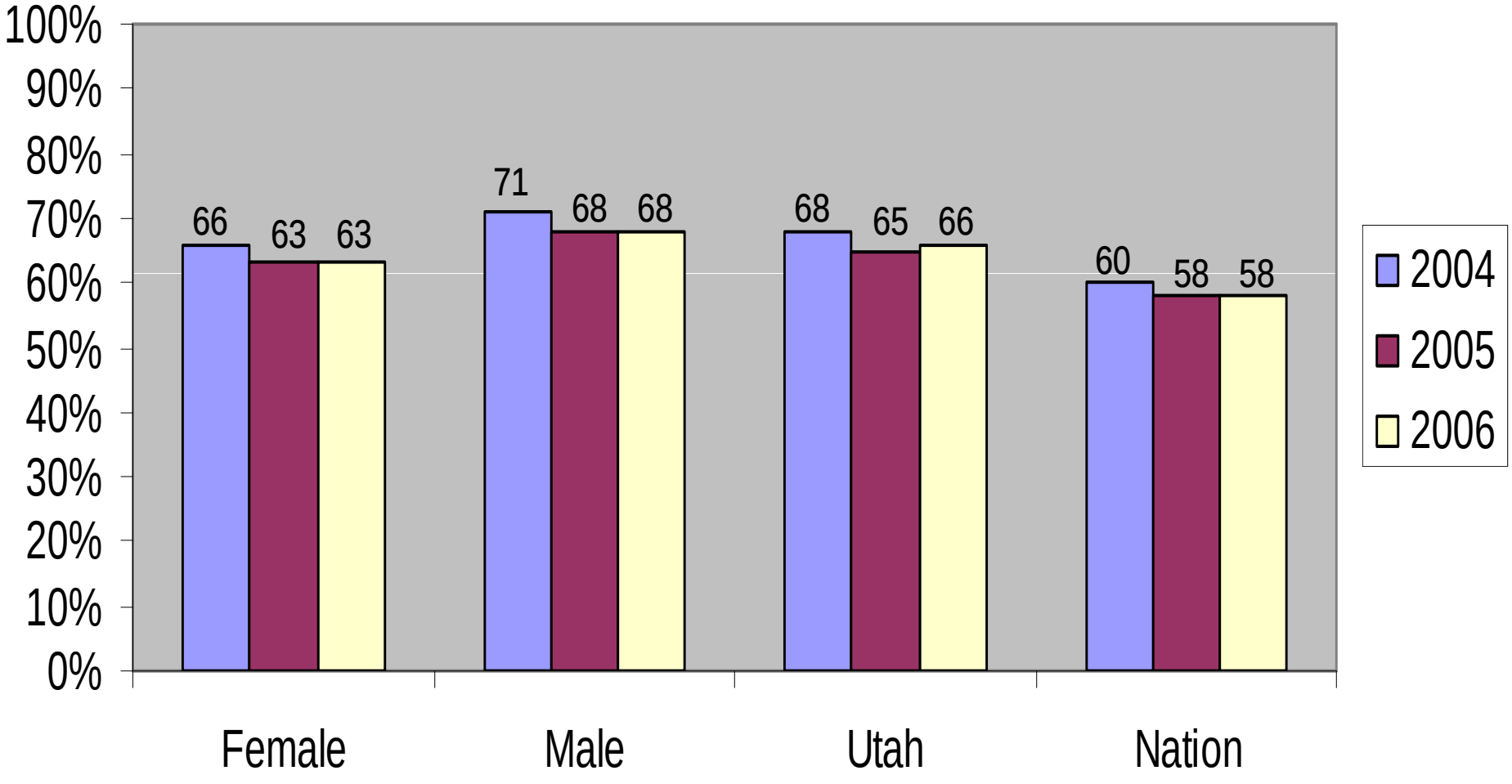

AP Percent Passing – by Ethnicity

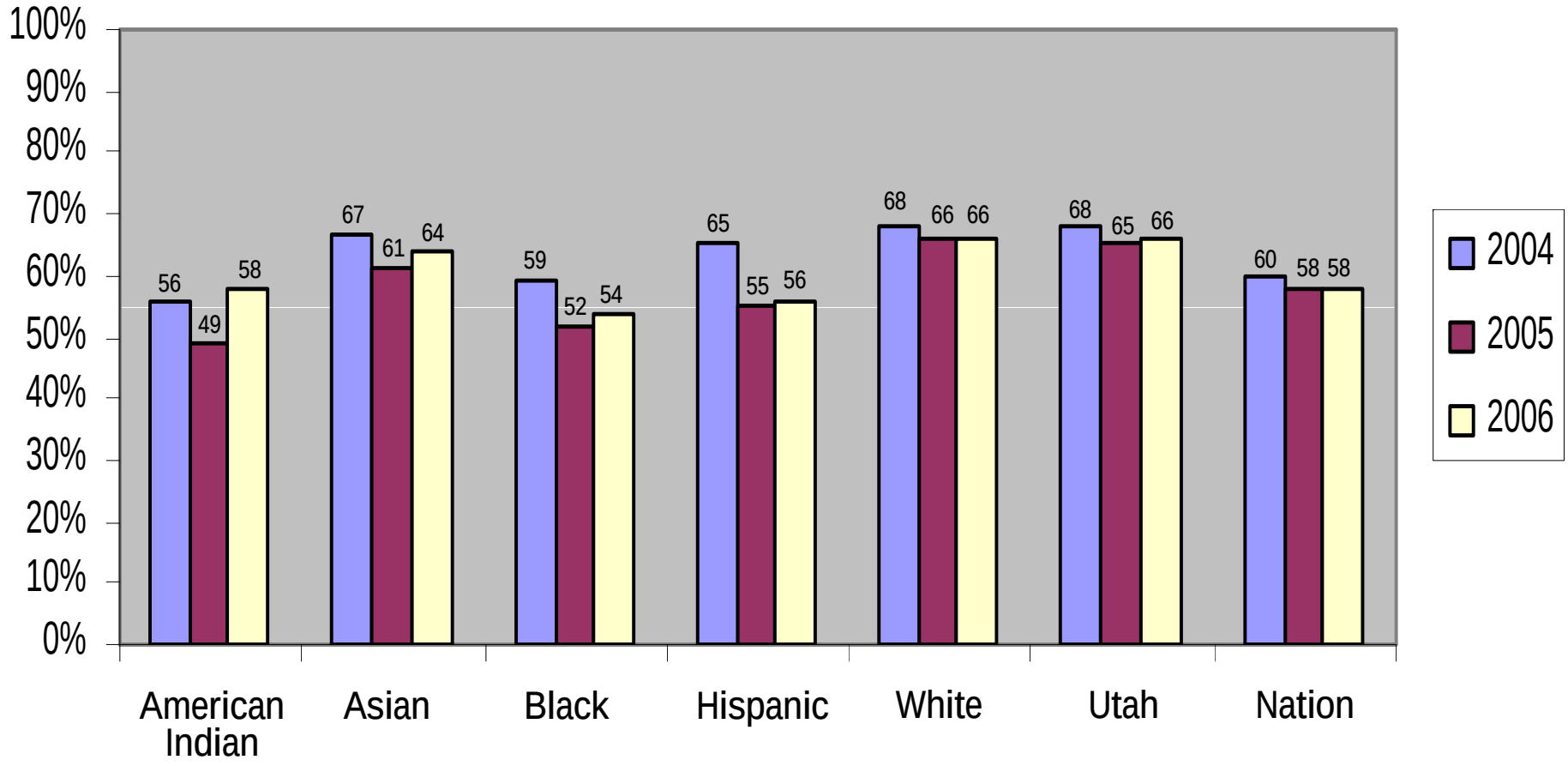

AP Tests Taken – by Gender

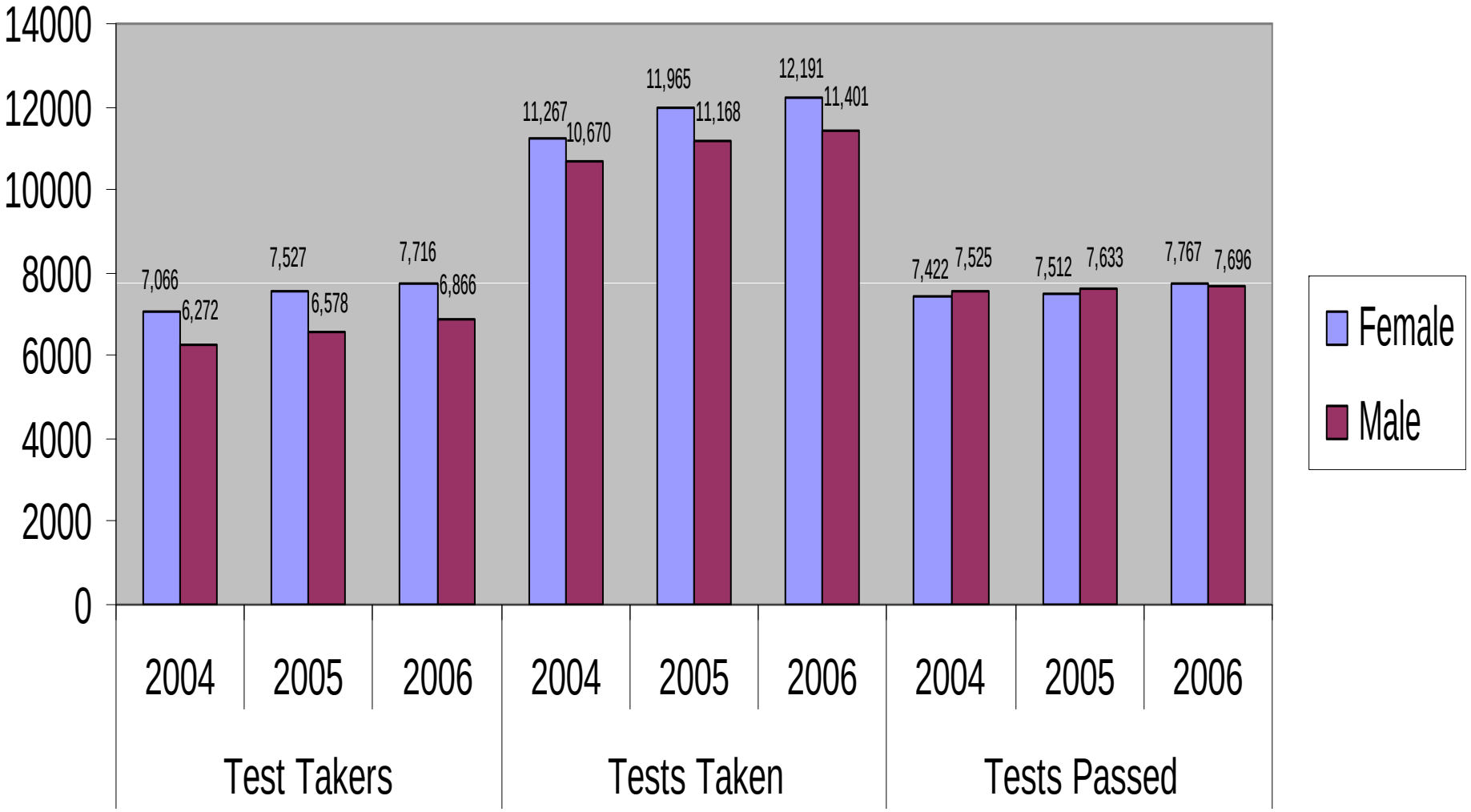

AP Tests Taken – by Ethnicity

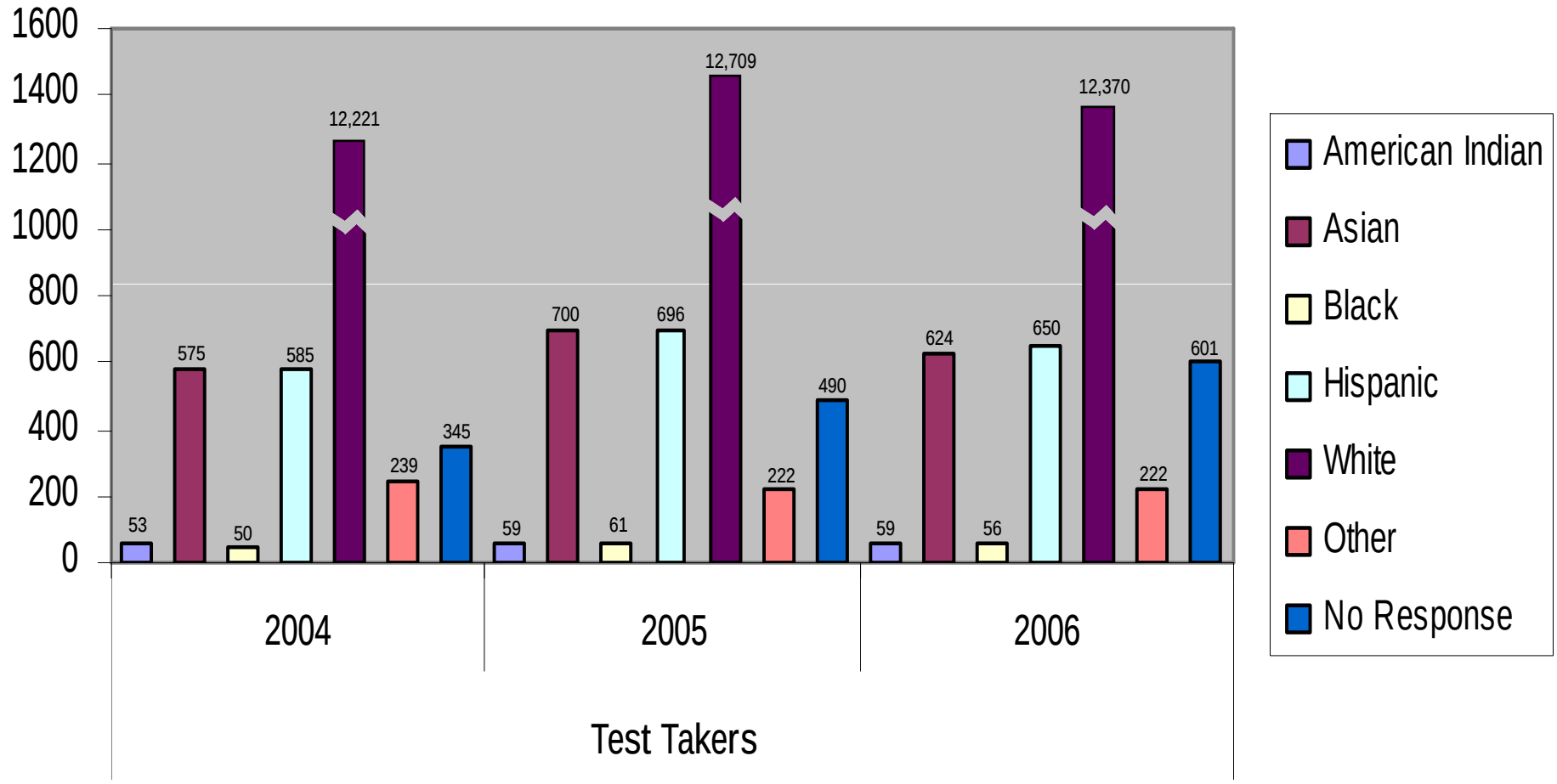

NOTE: Break in bar signifies numbers above 1600

AP Tests Taken –
as a Percentage of Utah Enrollment

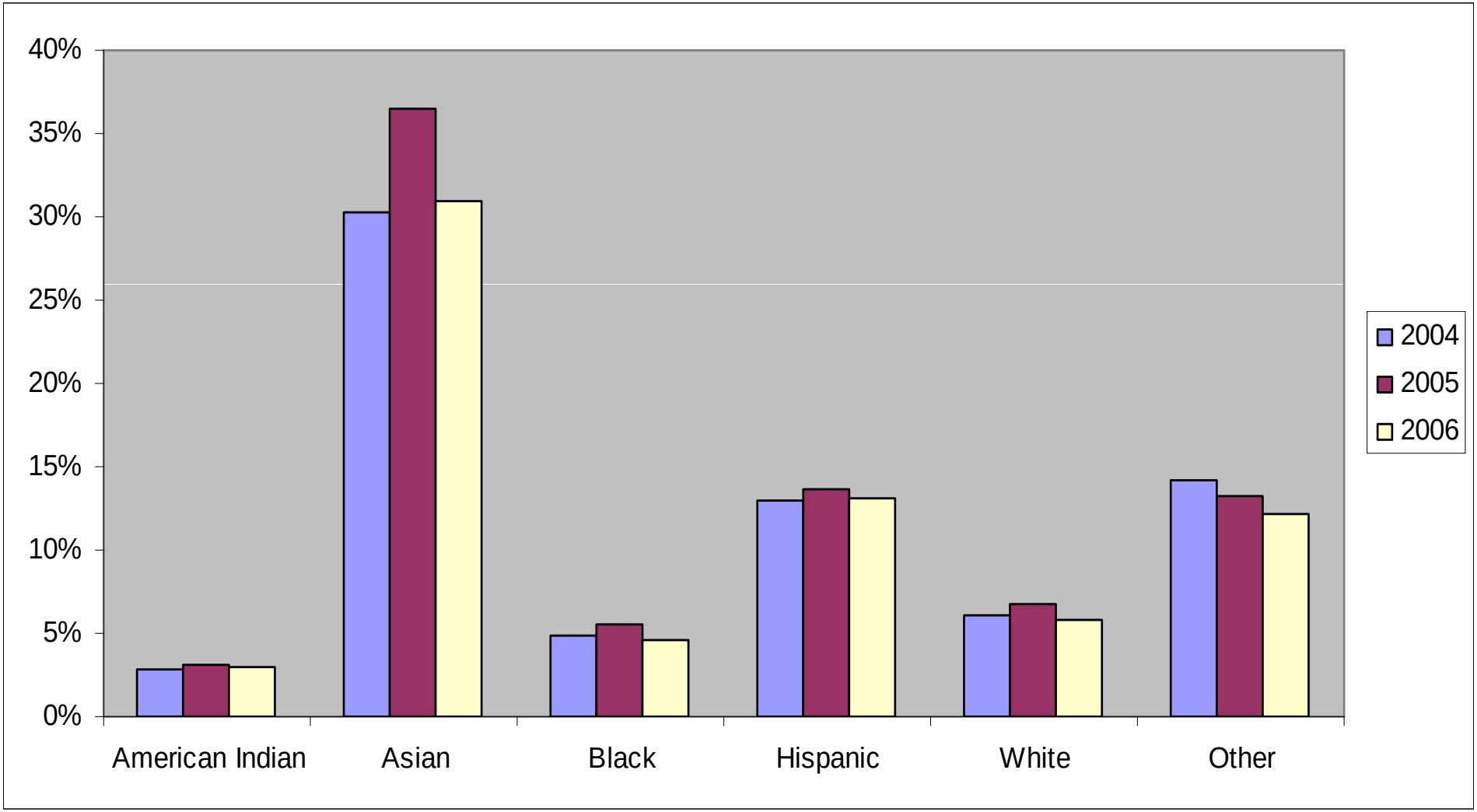

	2004			2005			2006		
	Number of Exams	Percent of Total	Percent Passing	Number of Exams	Percent of Total	Percent Passing	Number of Exams	Percent of Total	Percent Passing
Art: History	479	2%	88%	539	2%	84%	686	3%	71%
Art: Studio-2D Design	220	1%	77%	225	1%	78%	270	1%	83%
Art: Studio-3D Design	45	0%	80%	29	0%	86%	57	0%	84%
Art: Drawing Portfolio	248	1%	77%	299	1%	74%	300	1%	74%
Biology	1,242	6%	63%	1,361	6%	58%	1,447	6%	61%
Chemistry	731	3%	64%	731	3%	64%	663	3%	58%
Computer Science A	51	0%	55%	32	0%	53%	41	0%	56%
Computer Science AB	51	0%	51%	38	0%	68%	58	0%	44%
Economics: Macroeconomics	101	0%	51%	142	1%	74%	65	0%	66%
Economics: Microeconomics	104	0%	56%	142	1%	69%	59	0%	70%

	2004			2005			2006		
	Number of Exams	Percent of Total	Percent Passing	Number of Exams	Percent of Total	Percent Passing	Number of Exams	Percent of Total	Percent Passing
English Language & Composition	1,935	9%	62%	1,950	8%	64%	1,850	8%	60%
English Literature & Composition	3,077	14%	72%	3,176	14%	70%	3,205	14%	67%
Environmental Science	244	1%	61%	248	1%	61%	269	1%	67%
French Language	58	0%	43%	67	0%	34%	71	0%	38%
French Literature	6	0%	83%	2	0%	0%	4	0%	0%
German Language	40	0%	55%	51	0%	49%	45	0%	46%
Government & Politics: Comparative	345	2%	68%	307	1%	64%	368	2%	55%
Government & Politics: United States	584	3%	62%	666	3%	67%	1,052	4%	69%
History: European	1,330	6%	68%	1,298	6%	68%	1,354	6%	69%
History: United States	3,414	16%	60%	3,770	16%	52%	3,615	15%	56%

	2004			2005			2006		
	Number of Exams	Percent of Total	Percent Passing	Number of Exams	Percent of Total	Percent Passing	Number of Exams	Percent of Total	Percent Passing
History: World	518	2%	62%	733	3%	49%	652	3%	50%
Human Geography	213	1%	52%	212	1%	58%	319	1%	55%
Latin: Literature	0	0%	0%	0	0%	0%	0	0%	0%
Latin: Vergil	5	0%	60%	8	0%	100%	6	0%	83%
Mathematics: Calculus AB	2,039	9%	69%	2,146	9%	67%	2,196	9%	72%
Mathematics: Calculus BC	990	5%	81%	949	4%	80%	917	4%	74%
Music: Theory	344	2%	85%	299	1%	83%	330	1%	85%
Physics B	287	1%	63%	326	1%	64%	339	1%	74%
Physics C: Electricity & Magnetism	80	0%	70%	69	0%	75%	77	0%	76%
Physics C: Mechanics	301	1%	61%	352	2%	67%	309	1%	69%
Psychology	1,459	7%	82%	1,399	6%	81%	1,576	7%	77%
Spanish Language	460	2%	66%	538	2%	58%	465	2%	61%
Spanish Literature	3	0%	0%	9	0%	22%	22	0%	68%
Statistics	933	4%	74%	1,020	4%	71%	904	4%	73%